


# MagicTrader Plus

## iPhone Streamer version

## User Guide



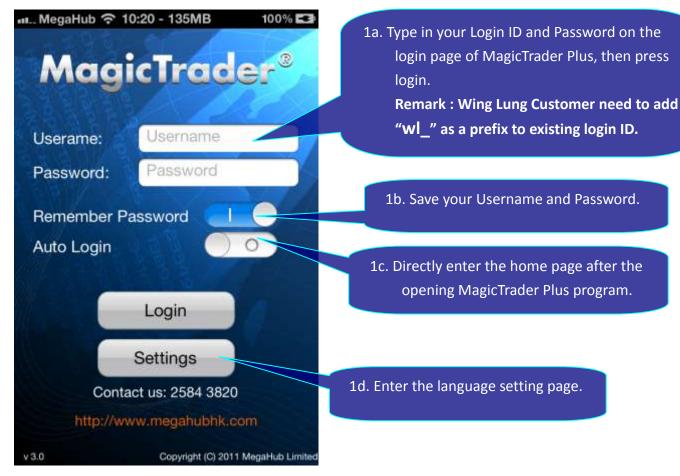
Produced by Megahub Limited



This product described in this manual is the subject of continuous development and improvement. Whilst all information of a technical nature and particulars of the product and its use are given in good faith, MegaHub by publishing this document, does not guarantee that any information contained herein is and will remain accurate or that use of information will ensure correct and faultless operation of the relevant service or equipment. MegaHub, its agents and employees shall not be liable for any loss or damage whatsoever resulting from reliance on the information contained herein.

(c) 2012 Copyright, MegaHub Limited. All rights reserved







2. Enter the quotation page after successful login.



3. Press the Bid/Ask column to
view 10 Bid/Ask queue.

91.050

4. To change stock code,

- I. Type in the stock code in the input box
- II. Press enter

Υ	0.0 15.0 4.0k	K(3) ((2)	0.0(0) 0.0(0) 0.0(0) 2.0(6(1)
	0.0		7.0K(2)
			•
and the second sec	/atchlist Ne	The second se	o More
MegaHut	o 奈 10:08 -	72MB	<b>9</b> 96 % 📰
+	CHEUN	g kong	
HSI 19946.7 HSIF 19847.0		9%) ISCEI 10769	20.051B .11 3.29%
<ul> <li>Trans Lo</li> </ul>		WIGHDING TO THE WIGHDING TO A	ector Fur
109.2		300 1%)	Quote
O 108.6 P 105.4	500 B 100 10	9.200 <sup>A</sup>	109.300
P 105.4 A 109.2	100 <b>10</b> 255		109.300
P 105.4	100 <b>10</b> 255		109.300 :.(k(21)
P 105.4 A 109.2	100 <b>10</b> 255		109.300 Luk(21) C
P 105.4 A 109.2	100 10 255 5 5M 2.0k	(2) 4	8.0K(21)

MegaHub 🗢 10:20 - 84MB

18536.17 -277.24 (-1.47%)

HSIF 18522.00 -286.00 HSCEI

91.050

93.100 B

93.450

92.183

7.965

3.240

1000

484.498K

44.662M

+

HSI

0

P

A

v

т

PE

Yd

Lot

CHEUNG KONG

Rel News Rel Sector Fundamental Trib -2.400

(-2.57%)

6.0K(4)

31.0K(6)

7.0K(3)

5.0K(4)

91.000

210

9984.38

100%

11.879B

-1.54%

1 Quote

8

0

7

9

000



- 5. Slide the screen to left or right to find the following,
  - I. Basic Data, Technical Indexes and related Securities
  - II. Broker Queue

MegaH	lub 穼 10:09 -	70MB	<b>@</b> 96%	1000 af	MegaHub	↑ 10:08 - 89	MB	Ø 96% 📰	ef	MegaHub 穼	10:09 - 69M	B 9	96 % 📖
+	CHEUNO	G KON	G	-	c	HEUNG H	ONG		+	СН	EUNG K	ONG	
HSI 19941 HSIF 19850				2816 HSI	1. 1. 1. 1. 1. 1. 1. 1. 1. 1. 1. 1. 1. 1	610.56 (3.16%) 2.31% HSCI	EI 10772	19.949B	HSI HSI		0.50 (3.16%) 26% HSCE	10767.69	20.0518 0.281
Trans	Log Rel Ne	ws Re	Sector F	iur⊁ ∢	Trans Log	Rel News	Rel S	ector Fur⊁		Trans Log	Rel News	Rel Secto	r Fur⊧
109.	200 <sup>3.8</sup>		1 Qua	te	109.30	0 3.900 (3.70%		1 Quote	-	109.200	3,800 (3,61%)	1	Quote
Basic	Data Tech	nical	Rel Sec	0	108.600		P00 <sup>A</sup>	109 300		Bi Broker	ID /	Ask Broke	r ID
				Å	05.400	· · · · · · · · · · · · · · · · · · ·				8044		7189	
IEP	108.600	Auth. C	To the	left	1.948N	The second se	1	To the rig	ht	7383		1195	
1001			-	<b>N</b> .	212.437N	A DATE OF A DESCRIPTION				18		1195	
IEV	230.000K	Shares	ed 2		9.561			(E. (18)-(3)		8045		1195	
Volatility	32.047	MP	~//	25B Lot	2.699	o united		(# ())(()))		8045		1195	
volatility	32.047		· / *	Lot	1000	e outer	100	9,000		7477		1195	
Currency	HKD		15.4	15 🚺			09.300	3.000K 1.000K		5465		1195	
	<						09.300	1.000K		2279		1195	
EPS			-				09,200	7.000K		6389		1195	
Sec. 2.			6031210			D Hi/Lo	108.5	100 - 110.000		1495		1195	
NPS			2 950			52Week	96.6	00 - 137.600		7214		8664	
	Last Update: 3	2011-08-1			INT D	V \$0.53 B/C	Ci15-22/8	Miti.	18	-25		1195	
<b>S</b>	(i)					D 🔛			4	۵	ine mail		
Quote	Watchlist Ne	we Mk	tinio Mo		tuote Wate	hlist News	Mkt Int	b More		wote Wetchile	it News	Mist Trife	Morw

MegaHub 奈 10:09 ·	• 71MB 🛛 🐠 95 % 📼						
+ CHEUNG KONG 🚬							
HSI 19947.27 616.57 (3.19%) 20.176B HSIF 19855.00 2.29% HSCEI 10770.36 3.30%							
Trans Log Rel Ne	ews Rel Sector Ful						
109.200 <sup>3.8</sup>	300 1%) 1 Quote						
Bid Broker	Ask Broker						
CLSA	<b>Deutsche Securities</b>						
Citigroup	Credit Suisse						
-1s	Credit Suisse						
CLSA	Credit Suisse						
CLSA	Credit Suisse						
Sincere	Credit Suisse						
Morgan Stanley	Credit Suisse						
Hang Seng	Credit Suisse						
Morgan Stanley	Credit Suisse						
<b>Deutsche Securities</b>	Credit Suisse						
-2s	RBS						
CLSA	Credit Suisse						
Quote Watchlist Ne	ws Mkt Info More						

6. View the Brokers' names by pressing "Bid Broker ID "or "Ask Broker ID" bar.



7. View the detailed stocks chart by rotating the iPhone horizontally.



8. Tool bars are found by pressing the screen. Change the stock code on the top left hand corner. Choose the period at the bottom.





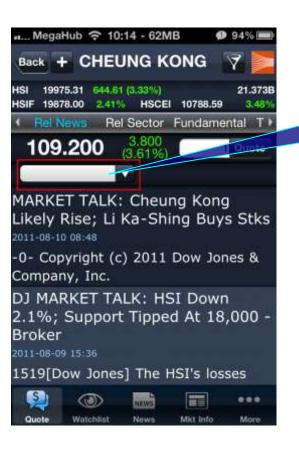
9. More options are found by pressing the gear icon on the right hand corner.





📖 MegaHub 🗢 10:14 - 62N	AB 🐠 94% 📼
Back + CHEUNG K	ong <table-cell> 🎽</table-cell>
HSI 19974.45 643.75 (3.33%) HSIF 19878.00 2.41% HSCF	21.4698 1 10791.03
Rel News Rel Sector	Fundamental T+
109.200 3.800 (3.61%)	1 Quote
MARKET TALK: Cheu Likely Rise; Li Ka-Sh 2011-08-10 08:48 -0- Copyright (c) 2011 Company, Inc.	ing Buys Stks
DJ MARKET TALK: H 2.1%; Support Tippe Broker 2011-08-09 15:36 1519[Dow Jones] The	ed At 18,000 -

10. View the related news by pressing "Rel News".Press the news to view it in detail.



11. Choose the news type by pressing the blank.



	- 59MB	<b>9</b> 4% 📰
Back + CHEUN	g kong	🛛 🔀 🚬
HSI 19970.86 640.16 (3.3 HSIF 19869.00 2.36%	31%) HSCEI 1078	21.469B 6.58 <u>3.46%</u>
Rel News Rel Se	etor Funda	amental TV
	800 51%)	1 Quote
Price	C	hange(%)
Bid/Ask	Volume	Turnover
00001 CHEUNG K	ONG	
109.200	3.80	00 (3.61%)
109.200/109.300	2.057M	224.280M
00010 HANG LUN	G GROUP	
45.950	1.3	50 (3.03%)
45.700/46.000	L14.000K	5.206M
00012 HENDERSC	N LAND	
43.850	0.9	00 (2.10%)
43.750/43.850	1.198M	52.679M
<b>(</b> )	EWS E	
Quote Watchlist N	ews Mkt In	fo More

ы Megal	Hub 후 10	:15 - 56M	IB	<b>9</b> 94% 📾
Back +	CHE	JNG K	ONG	
	2.27 631.5 6.00 2.34		10781	21.662B
Rel N	lews R	Sector	Funda	imental T 🕨
109	.200	3.800 (3.61%)		1 Quote
Price			C	hange(%)
Bid/Ask		Vol	ume	Turnover
00001	CHEUN	G KONG		
109.200			3.80	00 (3.61%)
109.200	/109.300	2.0	69M	225.591M
00010	HANG L	UNG GR	OUP	
45.950			1.35	50 (3.03%)
45.900/	46.000	114.0	00K	5.206M
00012	HENDER	RSON LA	ND	
43.550			0.60	00 (1.40%)
43.550/	43.650	1.2	36M	54.338M
5	۲	100005		
Quote	Watchlist	Neves	Mitt In	a More

12. View the performance of related sector by pressing "Rel Sector".

13. View the Bid/Ask, volume and turnover of the stocks in the related sector by pressing this icon



📶 MegaHub 🗢 10:15 - 53	MB 🥑 94% 🗩					
Back + CHEUNG KONG						
HSI 19965.23 634.53 (3.28%) HSIF 19868.00 2.35% HSC	21.662B EI 10783.30 3					
Vs Rel Sector Fundam	nental Cans Log 1					
109.200 3.800 (3.61%						
<ul> <li>Dividend Mkt Data</li> </ul>	Corp Profile E					
Stock Infomation						
Listing Date	1972-11- 01					
Trading Currency	нкр					
Par Currency	HKD					
Par Value [HKD]	0.500					
Lot Size	1000					
Total Issued Capital 2.316B						
Issued Capital - H Share	es N/A					
🧕 💿 🔜						
Quote Watchlist News	Mikt Info More					

MegaH	lub 奈 10	:15 - 51M	в	<b>9</b> 94°	%
Back +	CHEU	JNG K	ONG		
HSI 1995 HSIF 1986	5.07 624.3 3.00 2.33°		10775		.799B 3.35%
vs Re	el Sector	Fundame	ental 1	Trans L	og 🕨
109.	200	3.800 (3.61%)		1 Qu	ote
1 Divide	end M	kt Data	Corp	Profile	E⊁
Year End	Period	Payab Date	le	Effect	ive
12/2011	Interim	2011-0	9-23	2011- 12	09-
12/2010	Final	2011-0	)5-25	2011- 11	05-
12/2010	Interim	2010-0	9-22	2010- 10	09-
12/2009	Final	2010-0	06-01	2010- 18	05-
S	()	ARME			(e))
Quote	Watchlist	News	Mkt Int	o M	ore

#### 14. View the following by pressing "Fundamental".

i. market data

ii. corporation profile

iii. balance sheet

iv. P&L

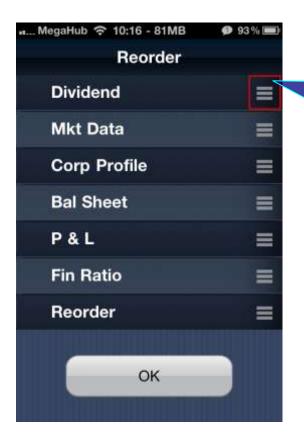
v. finance ratio

vi. dividend history

Reorder the options above by pressing "Reorder".

15. View the details by pressing the dividend record.





..... MegaHub 🗢 10:16 - 76MB

16. Reorder the option bar of "Fundamental" by dragging the button of the options and pressing "OK".

		615.92 (3.19%) 2.29% HSCEI	22.008B 10773.69 3.33%
(vs	Rel Sec	ctor Fundame	ntal Trans Log
10	9.20	<b>0</b> 3.800 (3.61%)	1 Quote
Time		Volume	Price
10:16		2000	109.200
10:16		1000	109.200
10:16		3000	109.200
10:16		1000	109.200
10:16		1000	109.200
10:16		1000	109.200
10:15		1000	109.300
10:15		1000	109.200
10:15		1000	109.200
10.15		4000	109 200
int	*	Page 1 of 1	6 🕨 🖬
S		D NEWE	
Quot	e Wate	hlist News	Mkt Info More

🗩 93 % 📖

17. View the transaction Log by pressing "Trans Log".



n Mega	aHub ᅙ 1	0:16 - 75M	B 🤨	93% 🏬
Back	+ CHE		DNG	
	53.10 622. 58.00 2.30		10777.38	22.008B 3.37%
+r Fun	Idamental	Trans Log	Monei	/ Flow
109	.300	3.900 (3.70%)		Quote
VWA	P			
	WAP = 109	9.049 Close		109.79
1		$\sim$	~~	108.99
09:31				108.19
MFI 8	& MF			
	F = 47.244	М		70.2M
-	~~~	<u> Г</u>	$\sim$	35.1M
S	()	NEWS		(000)
Quote	Watchlist	News	Mikt Info	More

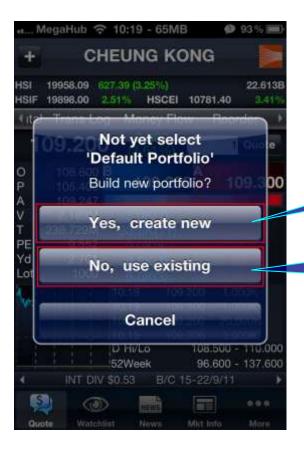
18. View the graphs of VWAP and MFI&MF by pressing "Money Flow".

n MegaHub 充 10:16 - 75MB	<b>9</b> 3% 🗩
Reorder	
Rel News	
Rel Sector	
Fundamental	
Trans Log	=
Money Flow	=
Rel Warrant	=
Reorder	≡
ок	

19. Reorder the option bar of "Quote" by dragging the options and pressing "OK".



ыN	legaHub 奈			<b>9</b> 3% 📖
+	CH	IEUNG	KONG	i 🗾
HSI HSIF		21.93 (3.22 .31% <b>H</b>	%) SCEI 1077	22.119B 2.11 3.32%
(Ital	Trans Lo	g Mone	y Flow	Reorder 🕨
1	09.300	3.90 (3.70		1 Quote
O P	108.600 105.400 109.248	<sup>3</sup> 109	0.200 <sup>A</sup>	109.300
A V T	2.103M 229.304M	16.0K( 28.0K	(8)	51.0K(27) 23.0K(7)
PE Yd Lot	9.561 2.699 1000	15.0K 3.0K( 5.0K(	1)	41.0K(5) 18.0K(5) 33.0K(4)
<b>V</b>		10:16 10:16 10:16		1000000000
		D Hi/Lo 52Week	108	.500 - 110.000 .600 - 137.600
4	INT DIV	\$0.53	B/C 15-22	/9/11 🕨
S	) ()	NEW		
Que	te Watchi	ist New	s Mkt b	nto More

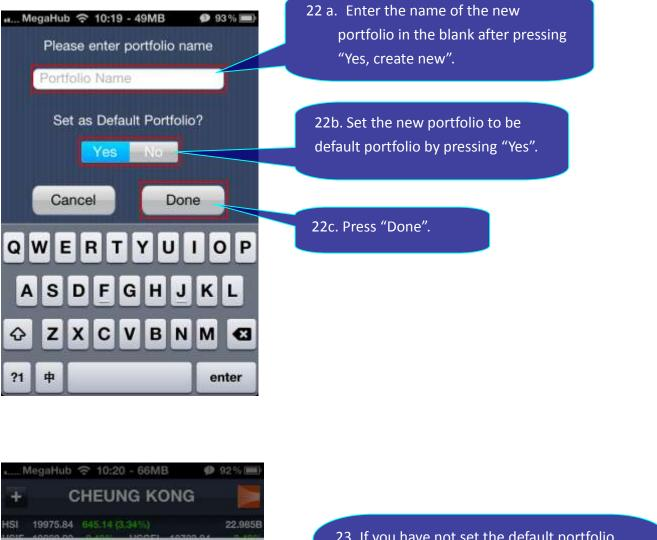


20. Add the stock to the Portfolios by pressing this icon.

21a. Create a new portfolio and add the stock to it by pressing "Yes, create new".

21b. Add the stock to the default portfolio by pressing "No, use existing".







23. If you have not set the default portfolio, follow the steps after pressing "No, use existing".

- I. Choose the portfolio
  - II. Press "OK"



	st	abc		2
	77.49 646 05.00 2.5	5.79 (3.35%) 54% <b>HSCEI</b>	10790.49	22.985B
( Indi	ces	Sector	Ranking	•
Price			Char	nge (%)
Bid / As	sk 👘	Volun	ne Tu	mover
00001	CHEUN	NG KONG		
109.200	)		3.800	(3.61%)
109.200	) / 109.30	00 2.21	6M 24	1.678M
S)	0			

24. Enter the portfolio page by pressing "Watchlist". Each portfolio can contain up to 20 stocks and automatically synchronize with PowerTicker 2.0.

Megal	lub 奈 10	:20 - 71N	1B	<b>9</b> 2% 🔜
Watchlis	it .	abc		
HSI 1998 HSIF 1990		1 (3.40%) % HSCE	10798.0	23.103B 0 3.57%
<ul> <li>Indic</li> </ul>	es :	Sector	Rank	ing 🕨 🕨
Price Bid / Asl	CONTRACTOR DO NOT THE OWNER.	Volur		hange (%) Turnover
00001 109.200	CHEUNO	S KONG	3.80	00 (3.61%)
109.200	/ 109.300	2.22	5M	242.661M
<b>(</b> )	0	NEWS		•••
Quote	Watchlist	News	Mkt Info	More

25. View the Bid/Ask, volume and turnover of the stocks by pressing this icon.



Mega	Hub 穼 10	:20 - 70M	в 🖗	92%
+		abc	Ø	
	87.21 656.5 20.00 2.62	Charles and the second second	10798-00	23.103B
<ul> <li>Indi</li> </ul>	ces S	Sector	Ranking	
Price Bid / As	k CHEUNG	Volun		inge (%) urnover
0.300		nona	3.900	(3.70%)
$\sim$	/ 109.300	2.22		12.879M
S.		NEWS		000
Quote.	Watchlist	News	Mkt Info	More

26a. Change the content of the portfolio by pressing this icon.

26b. Add a stock to the portfolio by pressing this button and entering the stock code.

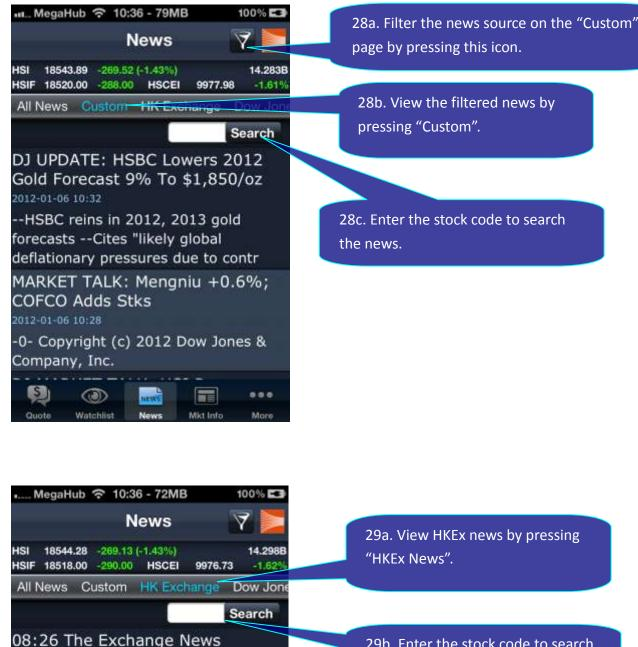
26c. Delete the stock from the portfolio by pressing the icon on the left and "Delete".



27b. Enter the stock code to search the news.

27a. Enter the news page by pressing "News".





2012-01-06 08:26

Hong Kong Exchanges and Clearing Limited and/or its subsidiaries endeavour to ensure the accuracy an

16:49 OPTN NEWS- NEW OPTION SERIES

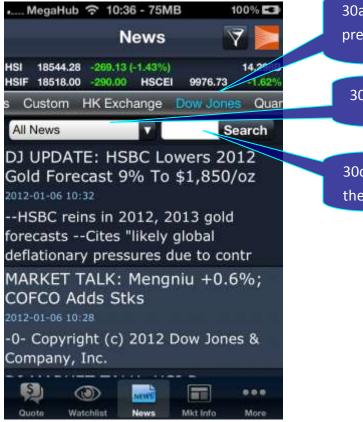
#### 2012-01-05 16:49

The following new option series (both calls and puts) will be available for trading on 06 Jan 2012:



29b. Enter the stock code to search the news.





30a. View Dow Jones news by pressing "Dow Jones".

30b. Choose the news type.

30c. Enter the stock code to search the news.

📖 MegaHub 穼	10:36 - 76ME	3 100% <b>E3</b>
	News	7
HSI 18541.97 -2 HSIF 18518.00 -2	71.44 (-1.44%) 90.00 <b>HSCEI</b>	14.330B 9976.44 -1.62%
stom HK Exch	ange Dow J	lones Quamnet
All News	M	Search
normal after 2012-01-06 09:35 Bill Gross is ba Investment M for a "	- acking awa	
Year of drag inject more o 2012-01-06 09:29		ts PBOC to
		na is injecting veeks into the
<b>P</b> 💿	NEWS	

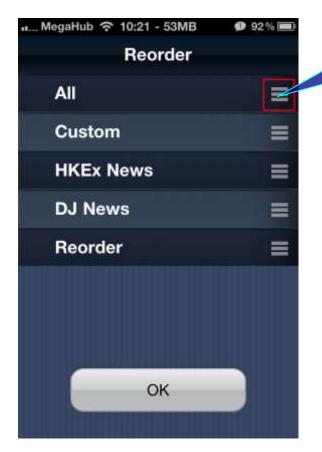
31a. View Quamnet news by pressing "Quamnet".

31b. Choose the news type.

31c. Enter the stock code to search the news.

Quote Watchlist News Mkt Info More





11 N	legaHu	b 穼	10:22 -	46ME	3 🐠	92 % 📰
			Indi	ces		
HSI HSIF	19998. 19912.(		.86 (3.4 58% F	5%) ISCEI	10799.08	23.482B 3.58%
•	Indice	s	Secto	or	Ranking	) <b>)</b>
		.ocal I	ndex	Worl	d Index	
HSI					19998	.56 🕥
23.4	82B		667	86	( 3.45	%)
HSI	Futur	e			19912	.00
			501	00	( 2.58	%)
HSI	Finan	се			27886	.05 🕥
			946	95	( 3.52	%)
HSI	Prope	erties			26195	.77 🔊
			803	04	( 3.16	%)
Chir	na-∆ffi	iliator	1 Corr	.0	2867	1
5	Į.	۲	NE	NS.		
Qui	ote N	Vatchlis	Ne	ws	Mkt Info	More

32. Reorder the option bar of "News" by dragging the options and pressing "OK".

33. Enter the Local Index page by pressing" Mkt Info". Real-time major local indicies are displayed.





34a. View the chart by pressing the index.

34b. View the constituents of the index by pressing the arrow.

sa	MegaHub	€ 10:22	- 48ME	3 🖗	92% 🔳
		Ind	ices		
HSI HSIF	19997.71 19907.00	667.01 (3. 2.56%	45%) HSCEI	10801.34	23.600B 3.60%
•	Indices	Sec	tor	Ranking	
	Loc	cal Index	Wor	ld Index	
Dov	v Jones	Industria	al Ave	112	39.77
		429	9.92	(3	.98%)
S&F	9 500			11	72.53
		53.	07	(4	.74%)
Nas	daq Co	mposite		24	82.52
		124	1.83	(5	.29%)
FTS	SE 100			51	64.92
		95.	97	(1	.89%)
		D	ata dela	yed at leas	t 30 mins
Ş		۵)	RWS		
Qu	iote. Wat	chlist N	ews	Mkt info	More

35. View delayed major worldwide indices by pressing "World Index".





36. View the performance of Sectors
by pressing "Sector".

Back	Sector		
	668.63 (3.46%) 2.62% HSCE	10800.46	23.722B
<ul> <li>Indices</li> </ul>	Sector	Ranki	ng 🕨
Price		Cha	ange(%)
Bid/Ask	Volu	ime 1	Turnover
00044 HAE	co		
103.800		3.300	(3.28%)
103.600/104	.500 5.6	00K 5	80.960K
00293 CAT	HAY PAC AI	R	
16.420		0.140	(0.86%)
16.400/16.42	20 2.52	25M	41.564M
00357 MEI	LAN AIRPOR	रा	
6.510		0.010	(0.15%)
6.510/6.990	20.0	00K 1	30.940K
00670 CHI	NA EAST AI	R	
9 0	NEWS		
Quote Watch	list News	Mkt Info	More

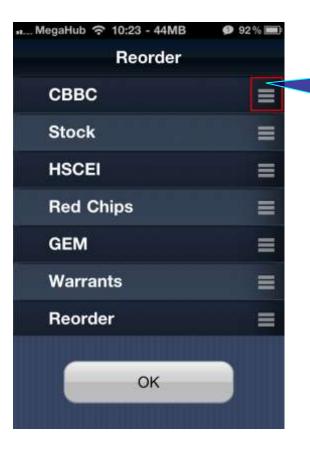
37. View the volume, turnover, Bid/Ask of the stocks in the sector by pressing this icon.



n MegaHub 🥱	7 10:22 - 32MB	Ø 92% 📰
Back	Ranking	2
	668.63 (3.46%) 2.61% HSCEI 10	23.722B 800.46 3.59%
<ul> <li>Stock</li> </ul>	HSCEI R	ed Chips 🛛 🤳
< Net Gain	Net Loss	%Gain 🔹 🕨
Price		Change(%)
	Volume	Turnover
03015 X DB	SPCNXNIFTY	
906.500	18	.500 (2.08%)
	1.100K	999.050K
03020 X DB	MSCIUSA	
219.400	10	.400 (4.98%)
	195	42.783K
02888 STAN	NCHART	
186.700	8	.530 (4.79%)
	385.669K	71.961M
<b>9</b> (3	D Rewa	
Quote Watch	list News Mi	t Info More

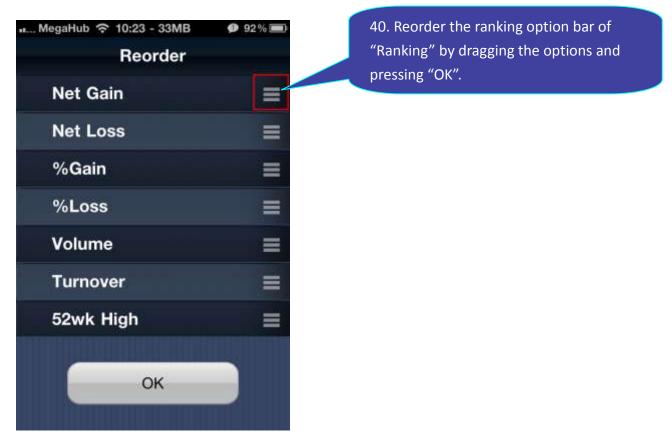
38. View Top 20 of stock, HSCEI, red chips, GEM, Warrants and CBBC in the following categories:

Net gain, net loss, % gain, %loss, volume, turnover, 52 week high, 52 week low.



39. Reorder the stocks category option bar of "Ranking" by dragging the options and pressing "OK".





N	AegaHub	<b>२</b> 10	:23 - 40M	IB 🕫	91%
			A + H		🗵 🚬
HSI HSIF	19988.67 19887.00		7 (3.40%) % HSCEI	10794.67	23.959B
•	Rank	ing	A + H	Rec	order 🕨
Nam	е		H Share	A Share	Premium
NE E	LECTRIC		1.110	4.000	-77,24%
SICH	IUAN EXI	PRESS	3.350	4.540	100.200
TSIN	GTAO BI	REW	47.500	37.880	3.30%
JIAN	GSU EXP	RESS	6.920	5.320	7.16%
BEIR	EN PRIN	TING	2.380	6.940	-71.75%
KUNI	MING MA	CHINE	2.820	9.410	195.334
GUAI	NGZHOU	SHIP	8.000	19.680	-66.51%
MAAI	NSHAN I	RON	2.980	3.030	11.0.300
SHAP	NGHAI P	ЕСНЕМ	2.700	7.440	-70.10%
ANG	ANG STE	EL	6.500	5.600	
S		۲	NEWS		
Qui	ote Wa	itchlist	News	Mkt Info	More

41. View the information of A share and H share by pressing "A+H".



se N	NegaHub	10:2	24 - 37M	B Ø	91 % 🔳
		ļ	4 + H		
HSI HSIF	19994.86 19899.00			10799.82	24.076E 3.58%
•	Ranki	ng	$\mathbf{A} + \mathbf{H}$	Rec	order I
A Sh	nare / Ch nare / Ch	nange(°	%)		Premiun
			SZ NE I	ELECTRI	C Sin ann
	.110 (5.7 .010 (2.0				
н: з	07.HK 6 .350 (1.8 .540 (0.6	2%)	SHSIC	HUAN EX	PRESS
001	68.HK 6	00600.	SHTSI	NGTAO E	REW
	7.500 <mark>(3</mark> 7.880 (1				3.30%
001	77.HK 6	00377.	SHJIAN	IGSU EX	PRESS
		۲	NEWS		
Qu	ote Wa	tchlist	News	Mkt Info	More



42. View the change % of the A share and H share and the stock code by pressing this button.

43. Reorder the option bar of "Mkt Info" by dragging the options and pressing "OK".





MegaHub 奈 10:34 - 89M	1B 100% <b>⊑</b> ≱
+ CHEUNG	KONG 🚬
HSI 18536.54 -276.87 (-1.47%) HSIF 18513.00 -295.00 HSCE	
Indices Sector Rankin	ng A+H Reor∢)
91.250 -2.200 (-2.35%)	1 Quote
<ul> <li>Mkt Data Corp Profile</li> </ul>	Reorder Corp
Stock Infomation	
Listing Date	1972-11- 01
Trading Currency	HKD
Par Currency	HKD
Par Value [HKD]	0.500
Lot Size	1000
Total Issued Capital	2.316B
Issued Capital - H Shares	s N/A
<b>9</b> ()	
Quote Watchlist News	Mkt Info More

45a. Enter the company fundamental page by pressing "Fundamental" on the "More" page. View marketing information by pressing the items.

45b. View the company fundamental.



More	aHub 주	10:24 - 33 FX	вмв	🔮 91 % 📼
ISI 19		9.68 (3.41% 50% HSC		24.147 98.31 3.57%
( Inc	lices	Sector	Ra	anking I
	US	D	нкр	
CL	irrency		Bid	Ask
USD	/HKD	7	.8042	7.8045
EUR	/USD		.4346	
USD	/JPY	76	.8700	76.9200
GBP	/USD	1	6283	
USD	/CHF	.0	.7242	0.7243
AUD	/USD		.0329	
NZD	/USD	0	8335	0.6342
USD	/CAD	0	9818	
lay data p	ovided by Me	gaHub		
S	۲	0/2/1/5		
Quote	Watchlin	t News	Mit	Into More

MegaHub	0:25 - 144M	ib 🏟	91 % 🔳)
More	FX		
	40 (3,48%) 4% HSCEI	10802.62	24.310B 3.61%
<ul> <li>Indices</li> </ul>	Sector	Ranking	a 🔸
USD		HKD -	
Currency	Bid		Ask
CNY/HKD	1.2	160 1	2160
USD/HKD	7.8	042 1	
EUR/HKD	11.1	959 11	1994
JPY/HKD	0.1	015 0	
GBP/HKD	12.7	073 12	7090
CHF/HKD	10.7	747 10	
AUD/HKD	8.0	609 8	0643
NZD/HKD	6.5	048 6	
CAD/HKD	7.9	476 7	9493
<b>(</b> )	NEWS		
Quote Watchlist	News	Mkt Info	More

46. Enter the foreign exchange page of USD by pressing "FX" on the "More" page.

47. View the foreign exchange page of HKD by pressing "HKD"



